Central banks

- The central bank is the <u>monetary authority</u> in an economy. It is the <u>public</u> institution that, typically,
 - provides and regulates the money supply (M1, M2, M3);
 - issues the currency (see the letter "ECB" in banknotes);
 - controls the interest rates and/or the inflation rate;
 - oversees the banking system;
 - acts as a lender of last resort to the banking system;
 - establishes mininum reserve requirements;
 - is independent of the government.
- For our purposes, the central bank is the agent who determines an executes the monetary policy.

Monetary policy instruments (I)

- <u>Open market operations</u>. Consist of the purchase or sale of financial assets (such as government bonds). They are operations to <u>control the money supply</u>.
- An <u>expansive</u> OMO expands the money supply by buying bonds: the CB gets bonds in exchange for currency, so there is more currency in the economy.
- A <u>contractive</u> OMO contracts the money supply by selling bonds: the CB injects bonds in the economy in exchange for currency, which, in entering the CB, is detracted from the economy.
- 4

Monetary policy instruments (II)

- <u>Reserve requirements</u>. Is the minimum amount of reserves that banks must deposit on the central bank. It is usually computed as a fraction (the <u>reserve ratio</u>) of (sight) deposits.
- By increasing the reserve ratio, the CB detracts lending funds from banks: less loans, less expenditure, less revenue, less deposits, smaller M1. This reduces the money multiplier: $\uparrow r \Rightarrow \downarrow mm$.
- <u>A reduction of the reserve ratio has an expansive effect on M1</u>: more fuel can be added to the flames.

Monetary policy instruments (III)

- One of the roles of a CB is to ensure the stability of the financial side. The reserve ratio is one of the tools to achieve this: the stability and sustainability of the banking system require than banks have enough liquidity to meet withdrawal requests.
- <u>The interest rates at which the CB lends</u>. The ability of the CB to lend in situations of distress is a <u>second tool</u>. Also in normal situations the CB may be interested in lending or borrowing. To reduce M1 by borrowing, the EC must make lending attractive by raising appropriately the rate offered.

The CB cannot control both *i* and M1

- Suppose the CB wants to reduce the money supply by selling T-bills. To induce banks to buy T-bills, the CB must lower appropriately the current price of T-bills: otherwise, banks may not be willing to buy T-bills. But a reduction of the price of the T-bill raises its rate of return, so the average interest rate of the economy raises. In sum, <u>↓M1 implies ↑i</u>.
- Conversely, if the CB wants to increase the money supply by buying T-bills, the demand for T-bills shifts to the right, making its price rise. This causes a fall in the rate of return of T-bills: $\uparrow M1$ implies $\downarrow i$.

The loan market model

- It is a model to determine the nominal interest rate.
- The loan market model is a <u>competitive market</u> <u>model</u> in which market equilibrium determines the nominal interest rate.
- The market demand function represents the demand for loans in the economy (demand for liquidity).
- The market supply function represents the supply of loans in the economy (supply of liquidity).

I

The demand for loans

- The market demand function for loans establishes, for each value of the nominal interest rate, which is the total amount of loans demanded.
- It represents the decisions by <u>borrowers</u> (investors).
- It is assumed <u>downward sloping</u>: the higher the rate, the smaller the volume of loans demanded.
- The agents generating the demand for loans are <u>consumers</u> (consumer credits, loans for house purchase), <u>firms</u> (trade credit, issuing of corporate bonds), and the <u>government</u> (T-bills, bonds).

Direct & indirect demand for loans

- The direct demand for loans is given by loan applications typically addressed to banks; for instance, the demand for loans for house purchase.
- The indirect demand for loans corresponds to the <u>sale or issuing of (interest-bearing) financial assets</u>, like T-bills, government bonds, corporate bonds...
- There is no substantial difference between the two components of loan demand, because when a bank accepts a loan application, it is as if the applicant sold a financial asset to the bank: the loan.

4

Shifts in the demand for loans function

- Any event that, for any given interest rate, stimulates [discourages] the demand for loans shifts the market demand function for loans to the right [left].
- <u>Shift to the right</u>: more consumers, more firms, a higher budget deficit, the expectation of a higher inflation rate, an improvement in indices of business or consumer confidence, an increase of wealth or profits (may be), an increase in the foreign demand for domestic loans... The opposite changes shift the demand function to the left.

The supply of loans

- The market supply function for loans establishes, for each value of the nominal interest rate, which is the total amount of loans supplied.
- It represents the decisions by <u>lenders</u> (savers).
- It is assumed <u>upward sloping</u>: the higher the rate, the larger the volume of loans demanded.
- The agents creating the supply of loans are <u>banks &</u> <u>financial intermediaries</u>, <u>buyers of interest-bearing</u> <u>financial assets</u>, and the <u>central bank</u>.

Direct & indirect supply of loans

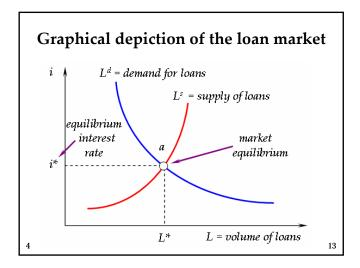
- The direct supply of loans is provided by banks (who supply consumers, firms, and other banks) and the central bank (who supplies banks).
- The indirect supply of loans corresponds to <u>purchases of (interest-bearing) financial assets</u>.
- Purchasing a financial asset supplies liquidity since (s)he who buys the asset gives money in exchange, so the seller is in practice obtaining a loan. The difference is that a bank's loan is not generally marketable, whereas interest-bearing assets can be resold (a lender can easily become a borrower).

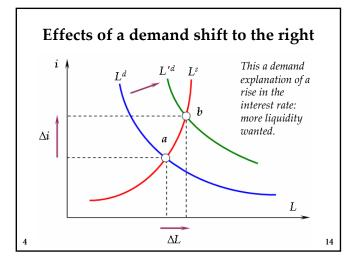
Shifts in the supply of loans function

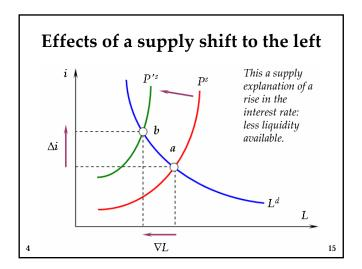
- Any event that, for any given interest rate, stimulates [discourages] the supply of loans shifts the market supply function of loans to the right [left].
- <u>Shift to the right</u>: more banks, a lower budget deficit, the expectation of a higher inflation rate, an increase in the consumers' or the firms' saving rate, expansive open market operations by the central bank, fiscal advantages granted for purchasing financial assets... The opposite changes shift the supply function to the left.

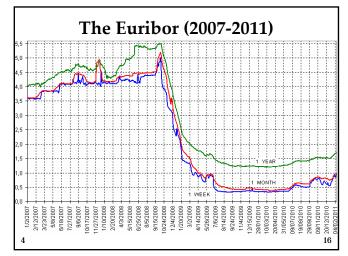
4

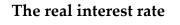
12











- The real interest rate *r* of an economy is its nominal interest rate *i* expressed in terms of goods.
- The nominal rate *i* means that, by lending 1 currency unit today, you get 1 + *i* currency units tomorrow.
- The real rate *r* means that, <u>by lending 1 unit of goods today</u>, <u>you get 1 + *r* units of goods tomorrow</u>. Therefore, *r* expresses purchasing power: which amount of goods is obtained from each unit of good lent.

Real & nominal interest: an example

- Let "goods" be represented by the basket defining the CPI. Suppose *i* = 10% and that the cost of purchasing the basket defining the CPI is *P*₁ = 204€. If 612€ are lent today, 612(1 + *i*) = 612(1 + 0.1) = 673.2€ are obtained tomorrow.
- In period 1, the purchasing power of $612 \notin$ was $612/P_1 = 3$ baskets. What is the purchasing power of the 673.2 \notin received in period 2? It depends on P_2 , the CPI in period 2. Imagine that $P_2 = 220$. Then 673.2 \notin can purchase 673.2/220 = 3.06 baskets. As a result, *r* satisfies 3(1 + r) = 3.06; that is, r = 0.02 (2%).

Real vs nominal interest rate

- In the example, *i* = 10% (you get a 10% more by lending money) but *r* = 3% (what that money can buy has only increased a 3%, not a 10%). Why?
- The reason is that prices have grown from period 1 to period 2 (from 204 to 220), eroding part of the purchasing power of the 10% monetary reward.
- In real terms, lending 612€ in period 1 was equivalent to lending its purchasing power: 3 baskets. The money received in period 2 (673.2€) was equivalent to 3.06 baskets. The increase is a 2%: the real rate.

The Fisher equation

• The Fisher equation provides an approximation of the relationship between *i* and *r*.

 $i = r + \pi$ or equivalently $r = i - \pi$

- This says that <u>the real interest rate is the difference</u> between the nominal interest rate and the inflation rate.
- In the preceding example, i = 10% and $\pi \approx 7.84\%$ (as *P* rises from 204 to 220). According to the Fisher equation, $r = i \pi \approx 10 7.84 \approx 2.16$, which is close to the correct value of 2%.

20

22

19

Negative real interest rates

- Though it is impossible to observe negative nominal interest rates in a modern economy, negative real interest rates may arise.
- For this to happen it suffices to have $\pi > i$.
- In the preceding example, if the price level raised to, say, 269.28 instead of 220, then $673.2 \in$ could only buy 2.5 baskets. Hence, after the loan is repaid one can purchase less baskets than the initial 3. In this case, $r = i \pi = 10\% 32\% = -22\%$ (in fact, there is a loss of 16'6% in passing from 3 to 2.5 baskets).

The Fisher effect

- The <u>Fisher hypothesis</u> holds that the real interest rate is approximately constant.
- The <u>Fisher effect</u> is an implication of the Fisher hypothesis and asserts that <u>there is a one-to-one</u> <u>relationship between *i* and π : every additional point in the inflation rate becomes an additional point of the nominal interest rate.</u>
- The Fisher effect is consistent with the empirical evidence: <u>economies with high inflation rates tend</u> to be economies with high nominal interest rates.

21

Why the Fisher effect? (II)

- In sum, using the Fisher equation, the i_1 ensuring that $r_1 = 5\%$ when $\pi_1 = 10\%$ is $i_1 = r_1 + \pi_1 = 15\%$.
- If the Fisher hypothesis holds, $r_2 = 5\%$. If i_2 remained at the 15%, by lending $110 \in$ (the value of the basket in period 1), in period 2 the amount received would be $110(1 + i_2) = 110(1 + 0.15) = 126.5$. Given $P_2 = 132$, the purchasing power of $126.5 \in$ is 0.958 baskets: there is a loss of purchasing power.
- By the Fisher equation, the i_2 needed to preserve the purchasing power of a money loan is $i_2 = r_2 + \pi_2$ = 5% + 20% = 25%: from period 1 to period 2, π goes up 10 points and *i* also goes up 10 points.

Why the Fisher effect? (I)

- When the inflation rate rises, it is natural to expect that lenders will demand a higher (nominal) interest rate to get back the purchasing power lost due to the increase in prices.
- Let $P_0 = 100$, $P_1 = 110$, and $P_2 = 132$, so $\pi_1 = 10\%$ and $\pi_2 = 20\%$. Suppose $r_1 = 5\%$: from period 0 to 1 lenders obtain a 5% increase in purchasing power. So for each equivalent to 1 basket lent in period 0, the equivalent of 1.05 basket should be received in period 1. That is, if 100 are lent in period 0, 115.5 must be received in period 1.