



# Recent Developments in the Spanish Economy & Funding Outlook

January 15<sup>th</sup>, 2019



### **Disclaimer**

This presentation material has been prepared by the Spanish Treasury and is updated on a regular basis, using <u>only public</u> <u>and already published information</u>. We reserve all rights.

This document is for information purposes only. Nothing in this presentation material constitutes, or forms part of, any offer or invitation to underwrite, subscribe or otherwise acquire or dispose of Spanish Government debt. It is provided for information purposes only and it is not intended to provide the basis for any credit or any other third party evaluation of that debt. While the Spanish Treasury applies its best efforts to include accurate information and the information herein is believed to be reliable, it makes no representation or warranty as to the accuracy or completeness of such information.

Distribution of information contained in this presentation material may be forbidden or limited by legislation of some jurisdictions. ACCESS IS DENIED TO PERSONS TO WHOM THESE RESTRICTIONS IN SUCH JURISDICTIONS APPLY AND GRANTED ONLY TO JURISDICTIONS IN WHICH THE DISTRIBUTION OF THIS INFORMATION IS NOT LEGALLY LIMITED.

The information contained on this website does not constitute an offer for sale in the United States of America. The securities described have not been, and will not be, registered under the US Securities Act of 1933, as amended, or with any securities regulatory authority of any state or other jurisdiction in the United States of America and may not be offered or sold, directly or indirectly, into the United States of America unless the securities are so registered or an exemption from the registration requirements is available.

Each person is required to inform himself accordingly and to comply with applicable restrictions. The Treasury of the Kingdom of Spain is by no means liable for any such infringement.

As a consequence of the previous information, you confirm that you are not a resident of the United States of America or of any jurisdiction in which the distribution of this information is legally limited and that you will not distribute any of the information and documents contained hereon to any person resident in the United States of America or in any jurisdiction in which the distribution of this information is legally limited. None of the information displayed or in connection with the presentation material is an offer of securities for sales in the United States of America.



## **Highlights**

The Spanish economy will maintain robust growth path with GDP growth forecast of 2.6% in 2018 and 2,2% in 2019

National deleveraging is progressing, enabled by sustained combination of growth and a current account surplus

Draft Budget Law for 2019 presented to Parliament on 14 January 2019

- □ Reinforces Spain's commitment with the Stability and Growth Pact. Strong pro-European sentiment throughout the crisis
- Strong deficit reduction: Targets 2019 deficit of 1.3% of GDP, down from 2.8% in 2018 and below 1.8% envisaged in DBP adopted last October
- Strong debt reduction: Targets Debt-to-GDP ratio of 95.4%, down from 98,1% in 2017 and 96.9% in 2018
- □ Impact on growth of additional fiscal adjustment will be marginal

Economic policy agenda to pursue structural reforms to address inequality, increase productivity and external competitiveness

Recent rating upgrades allow for a widening and deepening of Spain's investor base, and for an improvement in the average quality of participants

## Macroeconomic scenario 2018-2019

Macroeconomic scenario (YoY growth rates in percent)								
	2015	2016	2017	2018	Q1	Q2	Q3	2019
Private consumption expenditure	3.0	2.9	2.5	2.3	3.1	2.2	2.1	1.7
General Government consumption expenditure	2.0	1.0	1.9	1.9	2.2	1.9	2.1	1.4
Gross Fixed Capital Formation	6.7	2.9	4.8	5.7	3.8	7.0	5.5	4.4
National Demand (Contribution to GDP Growth)	3.9	2.4	2.9	2.9	3.1	3.1	2.8	2.2
Exports of goods and services	4.2	5.2	5.2	2.4	3.3	2.3	1.3	2.8
Imports of goods and services	5.4	2.9	5.6	3.5	4.4	4.6	2.5	3.1
External demand (Contribution to GDP Growth)	-0.3	0.8	0.1	-0.3	-0.2	-0.6	-0.4	-0.1
Gross Domestic Product	3.6	3.2	3.0	2.6	2.8	2.5	2.4	2.2
Other variables								
	2015	2016	2017	2018	Q1	Q2	Q3	2019
Unemployment rate (in % of Active Population)	22.1	19.6	17.2	15.5	16.7	15.3	14.6	14.0
Full-time Equiv. Employment (YoY Growth)	3.3	3.0	2.9	2.5	2.6	2.5	2.5	1.8
Net lending(+)/borrowing(-) with RoW (% of GDP)	1.7	2.4	2.2	1.3	2.1	1.8	1.5	1.2
Private Consumption deflator (YoY Growth)	-0.2	0.0	1.6	1.6	1.0	1.5	2.0	1.1
Headline Balance General Gov't (in % of GDP)*	-5.3	-4.5	-3.1	-2.7	-2.94	-2.67	-2.66	-1.3

1.1

2.0

52.2

1.1

1.9

43.3

1.1

2.5

54.3

1.18

2.1

71.3

1.23 1.19 1.16

2.2

66.8 74.5 75.1

1.6

2.4

1.15

1.9

65.0

Oil prices (Brent, USD/barrel)
\* Including Financial Sector One-Offs

Euro Area GDP growth (YoY growth)

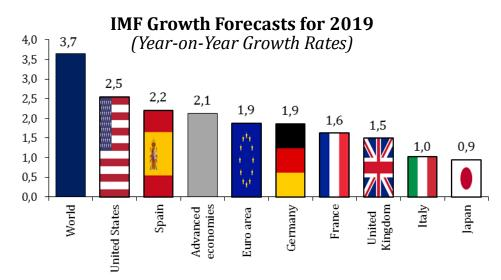
USD/€ exchange rate

Sources: Ministerio de Economía y Empresa and Ministerio de Hacienda.

Shaded areas are realisations. In white, forecasts contained in the 2019 Draft Budget

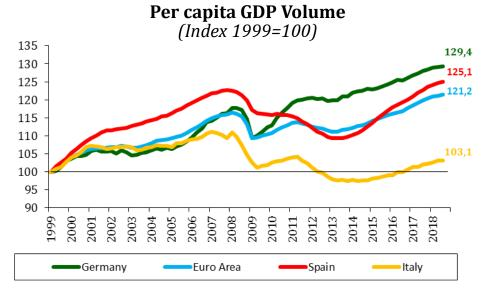


#### **Economic sentiment**



Source: IMF. WEO October 2018.

Source: EUROSTAT.

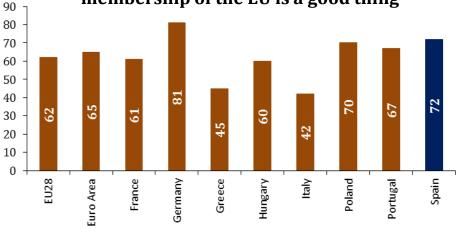


#### **Growth Forecasts for 2019** (Year-on-Year Growth Rates)

Institution	2018	2019					
IMF	2.5	2.2					
OECD	2.6	2.2					
European Commission	2.6	2.2					
Bank of Spain	2.5	2.2					
FUNCAS consensus	2.6	2.2					
CEOE*	2.6	2.3					
BBVA**	2.6	2.4					
Consensus Forecast <sup>®</sup>	2.6	2.2					
Government	2.6	2.2					

\* 2.3% growth for 2019 also forecasted by Citigroup, Goldman Sachs, AFI, CEPREDE, Econ Intelligence Unit, Bankia, CEOE or Cemex.

\*\* 2.4% growth for 2019 forecasted by Oxford Economics, HSBC, Axesor or BBVA.



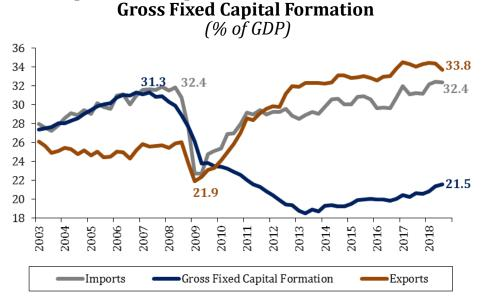
#### % of population that thinks that membership of the EU is a good thing

Source: EUROSTAT.

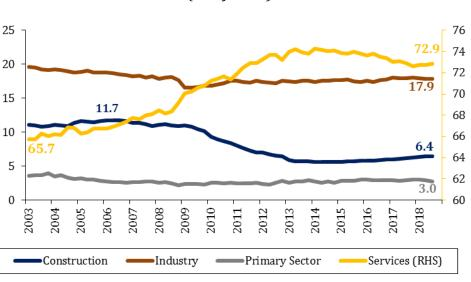


## Spain's growth pattern

- Current account surplus and net lending capacity vis a vis rest of the world
- Subdued inflation and strong job creation
- Rebalancing of weight of construction sector and higher weight of services sector
- Strong investment growth converging to Euro Area average



**Exports and Imports of Goods and Services &** 



Source: Instituto Nacional de Estadística.

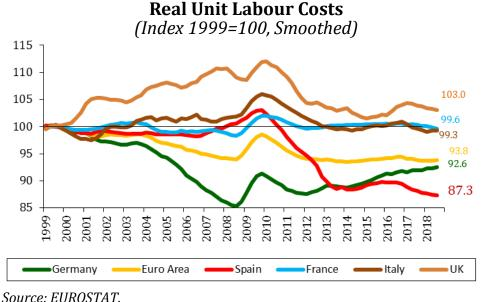
Source: Instituto Nacional de Estadística.

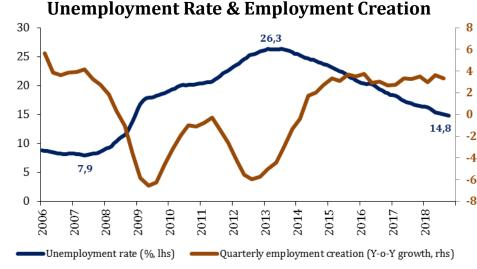
#### Gross Value Added (% of GDP)



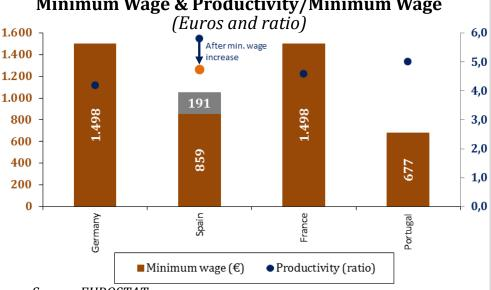
## A recovery intensive in labour creation

- 2.5 million jobs created since 2014, equivalent to over 25% of the total employment generated in the Euro Area
- Falling unemployment fuels internal demand
- Increased real labour productivity has led to enhanced competitiveness
- Measures to increase job quality in order to fight inequality, foster stability & human capital





Source: EUROSTAT, Ministerio de Economía y Empresa.

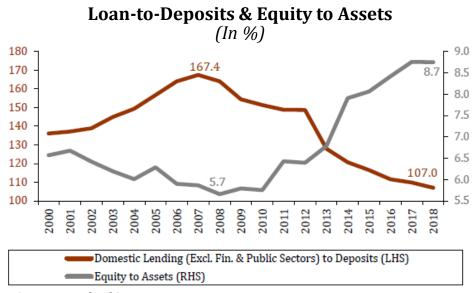


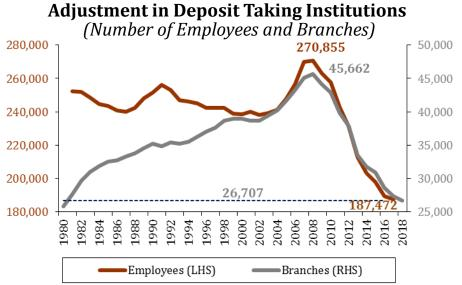
#### Minimum Wage & Productivity/Minimum Wage

Source: EUROSTAT.

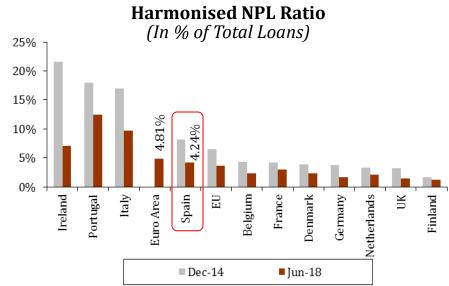
## **Banking sector adjustment**

- Adjustment of the banking sector:
  - Downsizing & loss recognition
  - Enhanced capitalisation and profitability
- Strong improvement in NPLs: harmonised NPL ratio below Euro Area average
- EBA-2018 stress tests reveal reduced average impact under adverse scenario for Spanish banks





Source: Bank of Spain.



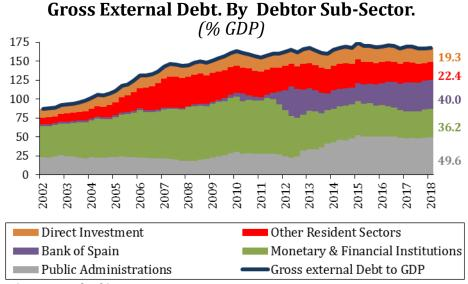
Source: EBA. Risk Dashboard Interactive Tool .

Source: Bank of Spain.



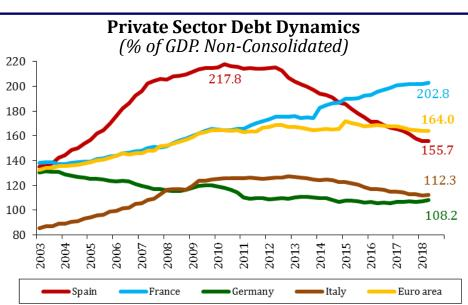
#### **Private deleveraging**

Since 2010Q2, private sector debt decreased by 62.1pp of GDP → households & nonfinancial corporations' leverage below Euro Area average

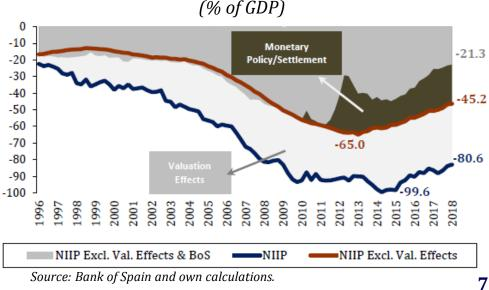


#### Source: Bank of Spain.

NOTE: The gross external debt position equals total IIP liabilities excluding all equity (equity shares and other equity) and investment fund shares and financial derivatives and employee stock options.



Sources: EUROSTAT, Banco de España and Instituto Nacional de Estadística.



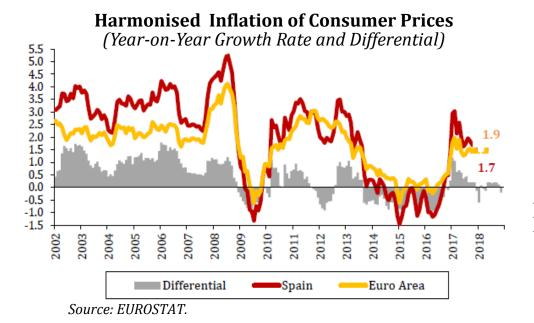
#### **Net International Investment Position** (% of GDP)

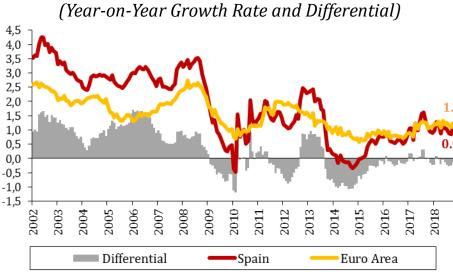
8

## Inflation

Inflation broadly in line with Euro Area average

- Core inflation remains well below ECB objective
- Energy remains a major contributor to shifts in headline inflation





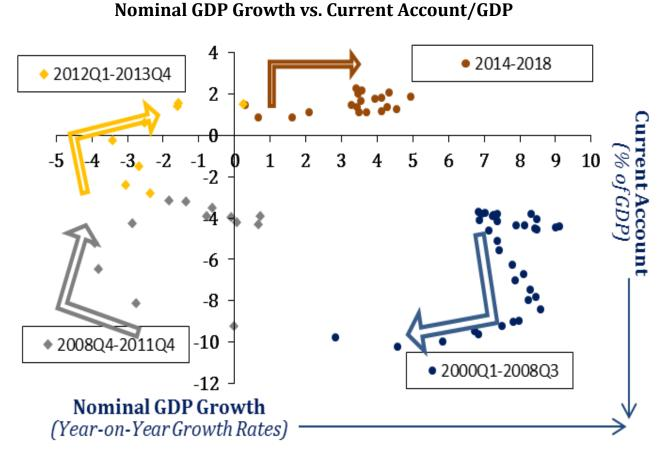
**Core Inflation** 

Source: EUROSTAT.



## **Result: persistent growth with current account surplus**

oPúblico



Source: Instituto Nacional de Estadística and Bank of Spain.

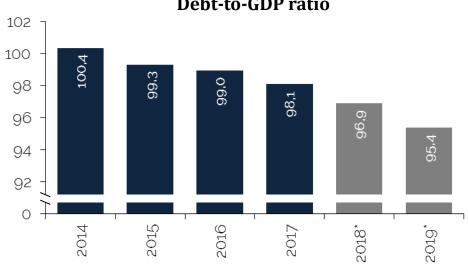


#### **Fiscal policy framework**

Net Lending(+)/Borrowing. (% of GDP)											
	2011	2012	2013	2014	2015	2016	2017	Forecast			
	2011	2012	2013	2014	2015	2010		2018	2019	2020	2021
Central Government	-3,6	-7,9	-4,8	-3,7	-2,8	-2,6	-1,89	-1,5	-0,3	0,0	0,0
Autonomous Regions	-5,1	-1,9	-1,6	-1,8	-1,7	-0,9	-0,36	-0,3	-0,1	0,0	0,0
Local Governments	-0,8	0,3	0,6	0,5	0,4	0,6	0,61	0,6	0,0	0,0	0,0
Social Security	-0,1	-1,0	-1,1	-1,0	-1,2	-1,6	-1,44	-1,5	-0,9	-0,5	-0,4
General Government	-9,64	-10,47	-6,99	-5,97	-5,27	-4,47	-3,08	-2,7	-1,3	-0,5	-0,4

Source: Ministerio de Hacienda.

Forecasts are those contained in the Draft Budget for 2019 presented in January.



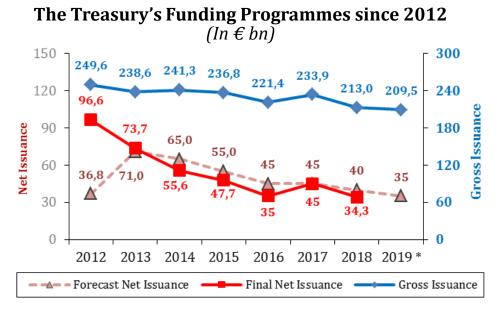
#### **Debt-to-GDP ratio**

Source: Secretaría General del Tesoro y Financiación Internacional.



## The Treasury's funding programme in 2019

- ▶ The Government's commitment to fiscal consolidation will allow the Treasury to continue to reduce its recourse to the capital markets in 2019
- Net issuance forecasted at €35 bn in 2019; to be attained exclusively through the issuance of medium and long-term instruments
- Expected gross medium and long-term issuance of 126.9 billion euros, 3.8% less than in 2018



Source: Secretaría General del Tesoro y Financiación Internacional.

(In billon euros and in effective terms)	End 2018	Forecast 2019		
Total Net Issuance	34,277	35,000		
Total Gross Issuance	212,964	209,526		
Medium- and Long-term				
Gross Issuance <sup>1</sup>	131,979	126,933		
Amortisation <sup>1</sup>	89,310	91,933		
Net Issuance <sup>1</sup>	42,669	35,000		
Letras del Tesoro				
Gross Issuance	80,984	82,592		
Amortisation	89,377	82,592		
Net Issuance	-8,393	0,000		

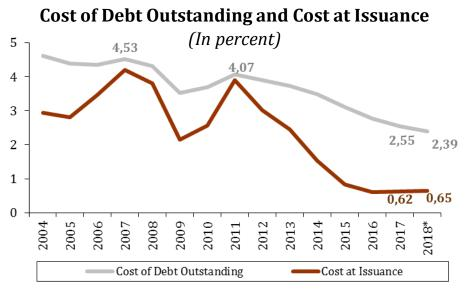
<sup>1</sup> Includes Bonos & Obligaciones, debt in other currencies, loans and assumed debts. *Source: Secretaría General del Tesoro y Financiación Internacional.* 

#### Funding Programme in 2019

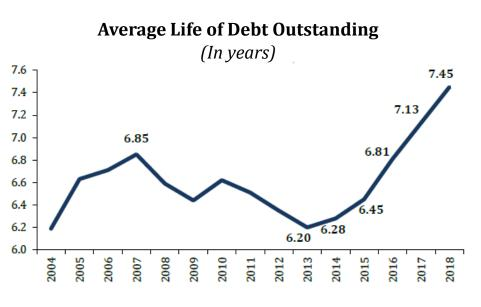


## Cost and life of debt: a longer portfolio at historically low rates

- Average cost of debt outstanding at historic low (2.39%)
- Slight increase in cost of issuance in 2018 due to the issuance of longer tenors
- Since 2013 average life of debt outstanding has increased from 6.20 to 7.45 years



Source: Secretaría General del Tesoro y Financiación Internacional. \*As of 15/01/2019

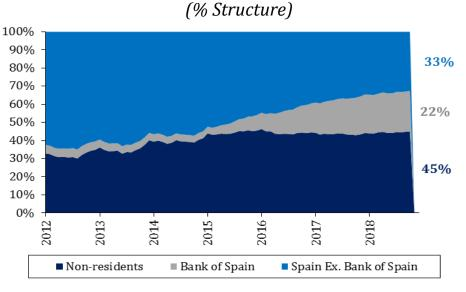


Source: Secretaría General del Tesoro y Financiación Internacional.

## nterestre de la companya de la compa

## **Recent trends in investor base**

- Non-residents continue to be the leading investors with a share around 44.8%
- Spanish banks have been reducing their absolute and relative holdings of Spanish bonds
- This move has been compensated by the increase in Bank of Spain's holdings to 22.3%

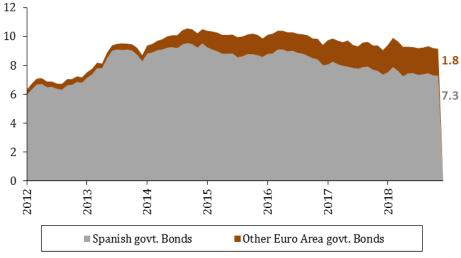


Holdings of Letras & Bonos and Obligaciones del Estado

#### Source: Bank of Spain.

(2012-2015 IBERCLEAR data / 2016- Securities Holdings Statistics)

Government bond holdings as % of Spanish bank's balance sheet.

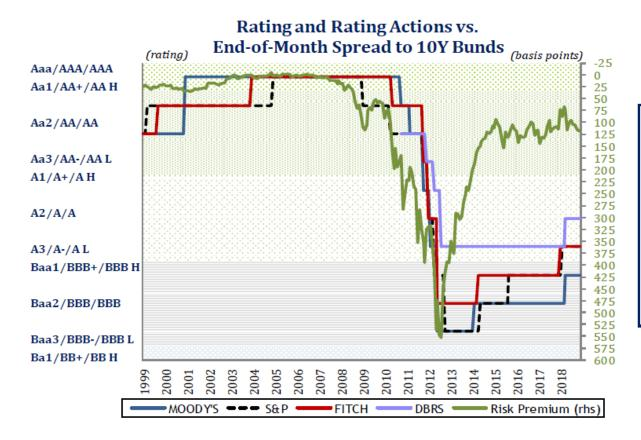


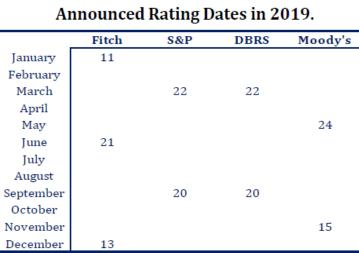
Source: ECB.



## **Ratings**

Expecting more foreign investors after recent upgrades: A stable outlook (DBRS), A- positive outlook (S&P), A- stable outlook (Fitch), Baa1 stable (Moody's)







### Thank you for your attention

**Carlos San Basilio – General Secretary of the Treasury and International Finance** SecretariaGeneral@tesoro.mineco.es

**Elena Aparici – General Director of the Treasury and Financial Policy** DirectorTesoro@tesoro.mineco.es

**Pablo de Ramón-Laca – Head of Funding and Debt Management** SecretariaDeuda@tesoro.mineco.es

**Rosa Moral** rmmoral@tesoro.mineco.es

**Fernando Valero** fvalero@tesoro.mineco.es

**Soledad Rodríguez** srodriguez@tesoro.mineco.es

Mercedes Abascal mabascal@tesoro.mineco.es

Manuel Blanco mblanco@tesoro.mineco.es

**Bernardo de Lizaur** bdelizaur@tesoro.mineco.es

Antonio Jesús Moreno ajmoreno@tesoro.mineco.es

#### For more information please contact:

Phone: 34 91 209 95 29/30/31/32 - Fax:34 91 209 97 10 Reuters: TESORO Bloomberg: TESO Internet: www.tesoro.es

#### For more information on recent developments:

www.thespanisheconomy.com

#### To be included in our distribution list please contact:

secdeu@tesoro.mineco.es